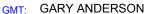


MONTHLY MEMBERSHIP PROGRESS REPORT

District 25 F

Results as of: 4/30/2014

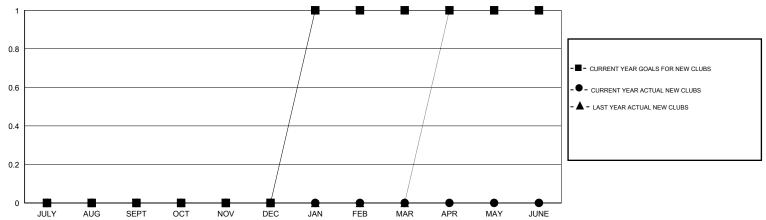


LOCATION INDIANA

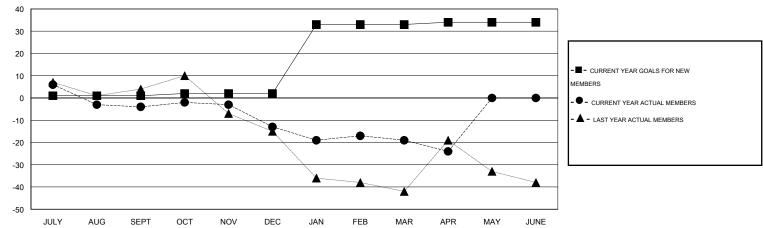
GMT CA 1

		Clubs					Members		
	RESU	LTS FOR 2013-2014			RESULTS FOR 2013-2014				
QUARTER	NEW CLUB GOAL	ACTUAL NEW CLUBS	ACTUAL DROPPED CLUBS	ACTUAL NET GAIN/ LOSS	QUARTER	NEW MEMBER GOAL	ACTUAL TOTAL MEMBERS ADDED	ACTUAL DROPPED MEMBERS	ACTUAL NET GAIN/ LOSS
JULY/AUG/SEPT	0	0	0	0	JULY/AUG/SEPT	1	43	47	-4
OCT/NOV/DEC	0	0	0	0	OCT/NOV/DEC	1	43	52	-9
JAN/FEB/MAR	1	0	0	0	JAN/FEB/MAR	31	28	34	-6
APR/MAY/JUNE	0	0	0	0	APR/MAY/JUNE	1	8	13	-5

GOALS AND ACTUAL NEW CLUBS CUMULATIVE



GOALS AND ACTUAL MEMBERS CUMULATIVE



DROPPED CLUBS: 0 DROPPED MEMBERS		39 CLUBS OF 63 ADDED 1 OR MORE NEW MEMBERS	GENDER DISTRIBUT MALE FEMALE	TION 1,332 (76.46%) 410 (23.54%)	
DECEASED	20	CLICK HERE FOR HEALTH	FAMILY UNIT MEMBERS		303
CLUB CANCELLED	0	ASSESSMENT DATA	FAMILY UNIT MEMBERS	150	
OTHER	126		HEAD OF HOUSEHOLD		
TOTAL	146		NON-HEAD OF HOUSEHOLD	153	